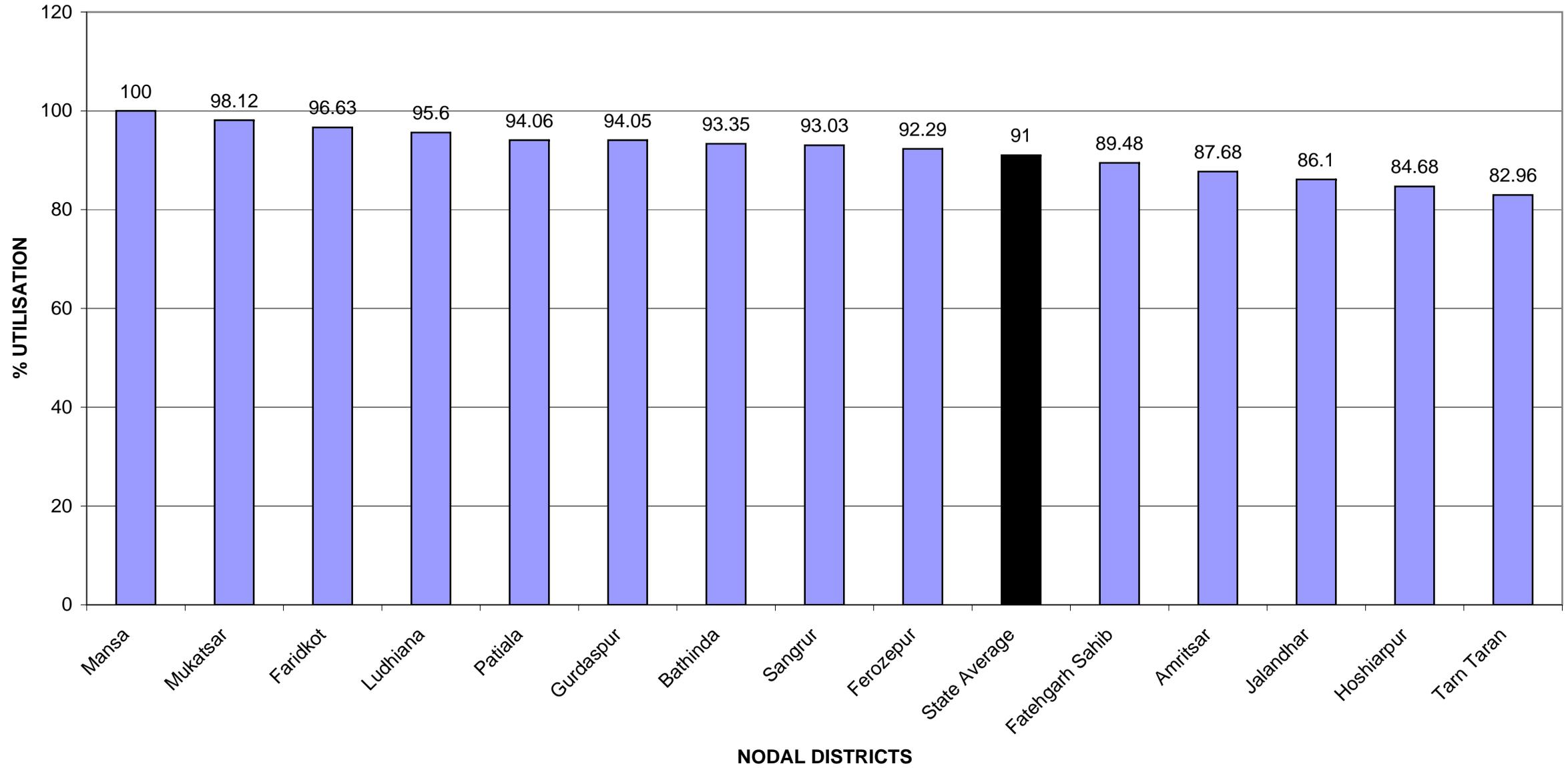
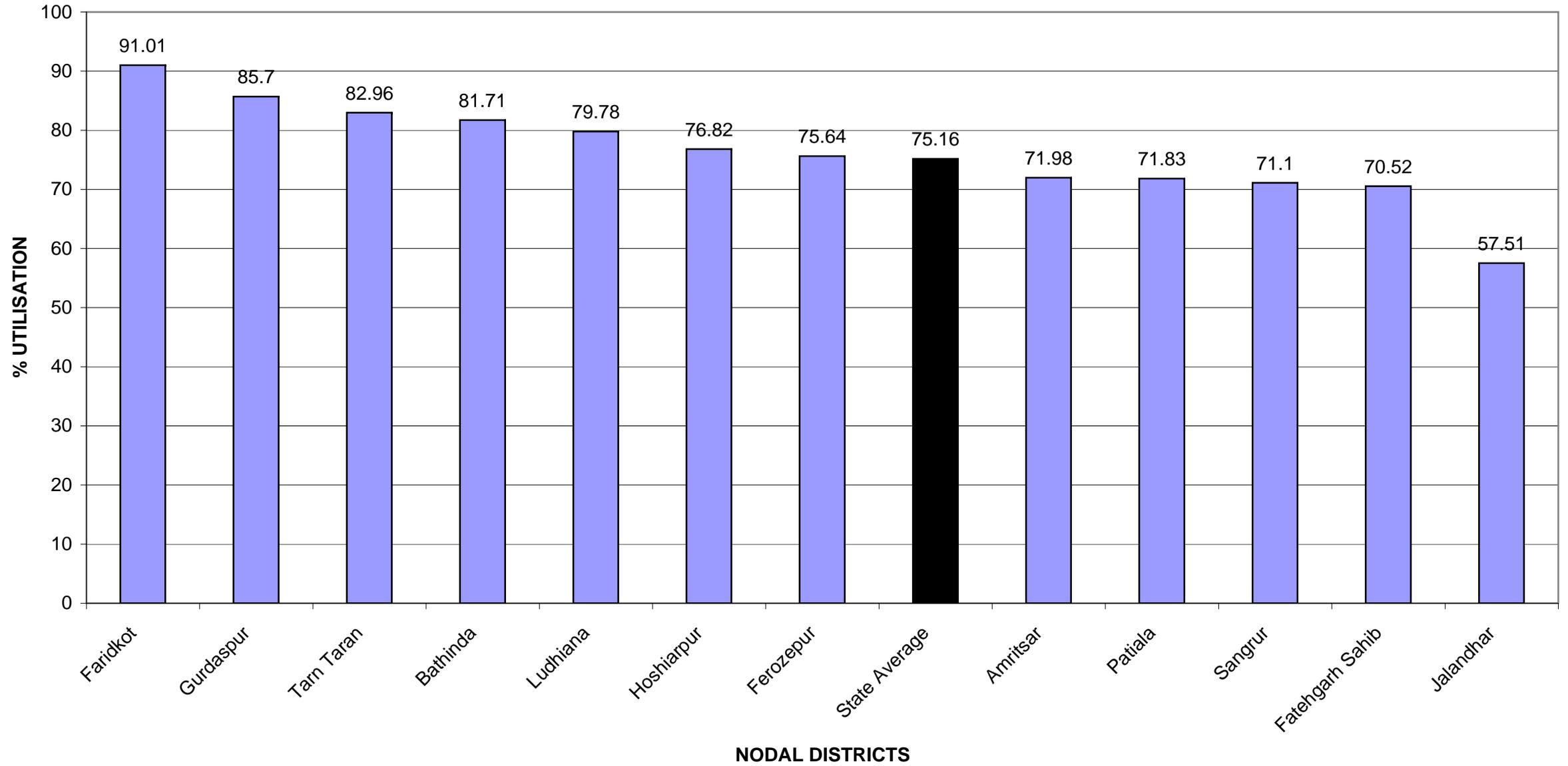


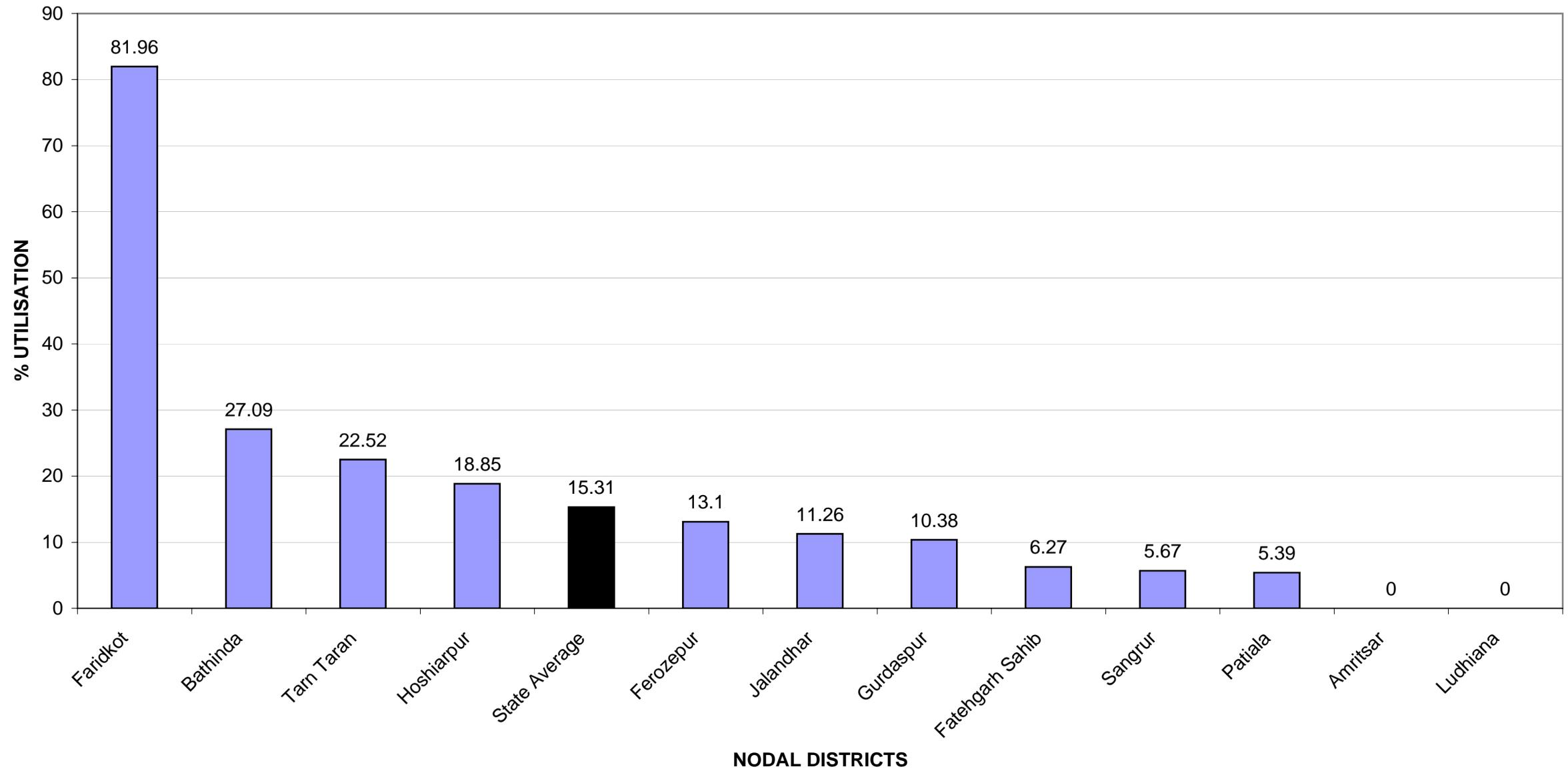
ITEM 2.1 %AGE UTILISATION OF FUNDS UPTO 31-7-2008 SITTING/EX MPs BOTH LS AND RS SINCE INCEPTION(1993-1994)



ITEM 5.1 (A) %AGE UTILISATION OF FUNDS **UPTO 31-7-2008** NODAL DISTRICT WISE- FOR SITTING MPs BOTH LS AND RS



ITEM 5.1(B)%AGE UTILISATION OF FUNDS DURING July, 2008-NODAL DISTRICT WISE-FOR SITTING MPs BOTH LS AND RS



SN	Constituency	Installments not released by Govt. of India		Reasons of non-release			
		2007-08 (IInd)	2008-09 (Ist)	Unsanctioned balance >50 lakh	Unspent Balance >100 lakh	UC pending	Audit certificate pending
1	Amritsar	1	1	No	Yes	2006-07	2005-06
2	Faridkot		1	No	No	2006-07	2005-06
3	Gurdaspur	1	1	No	No	2006-07	
4	Jalandhar	1	1	No	Yes	2006-07	2005-06
5	Ludhiana		1	Yes	Yes		
6	Phillaur	1	1	Yes	Yes	2006-07	2005-06
7	Tarn Taran		1	No	Yes		
	Total	4	7				

SN.	Name - Rajya Sabha MP	Installments not released by GOI						Reasons of non-release			
		2005-06 (IInd)	2006-07 (Ist)	2006-07 (IInd)	2007-08 (Ist)	2007-08 (IInd)	2008-09 (Ist)	Unsanctioned balance >50 lakh	Unspent Balance >100 lakh	UC pending	Audit certificate pending
1	Sh. Ashwani Kumar (Gurdaspur)	1	1	1	1	1	1	No	Yes	2004-05 2005-06 2006-07	2003-04 2004-05 2005-06
2	Smt.Ambika Soni (Hoshiarpur)						1	No	No		
3	Sh. Dharam Pal Sabarwal (Hoshiarpur)			1	1	1	1	Yes	Yes		
	Total	1	1	2	2	2	3				

SN	Nodal District	Funds available					Actual Expenditure					Unutilised funds (Col 7-Col 12)	% age utilisation of funds Col.(12/7)	Rank
		Sitting Lok Sabha	Sitting Rajya Sabha	Previous Lok Sabha	Retired Rajya Sabha	Total	Sitting Lok Sabha	Sitting Rajya Sabha	Previous Lok Sabha	Retired Rajya Sabha	Total			
1	2	3	4	5	6	7	8	9	10	11	12	13	14	15
1	Amritsar	1906.01	839.98	3026.03	500.46	6272.48	1400.66	575.78	3023.03	500.46	5499.93	772.55	87.68	11
2	Bathinda	925.42	0.00	1618.61	0.00	2544.03	756.15	0.00	1618.61	0.00	2374.76	169.27	93.35	7
3	Faridkot	982.76	0.00	1364.46	660.31	3007.53	894.45	0.00	1360.21	651.55	2906.21	101.32	96.63	3
4	Ferozepur	915.08	0.00	1623.12	395.00	2933.20	692.17	0.00	1619.94	395.00	2707.11	226.09	92.29	9
5	Gurdaspur	792.51	760.29	1549.09	750.51	3852.40	703.36	627.33	1549.09	743.47	3623.25	229.15	94.05	6
6	Hoshiarpur	940.76	2173.29	1622.78	0.00	4736.83	679.19	1713.14	1618.87	0.00	4011.20	725.63	84.68	13
7	Jalandhar	1534.62	412.78	3167.64	1016.95	6131.99	1032.96	87.00	3144.61	1014.95	5279.52	852.47	86.10	12
8	Ludhiana	833.07	0.00	1644.58	1951.50	4429.15	664.63	0.00	1627.13	1942.36	4234.12	195.03	95.60	4
9	Patiala	906.17	0.00	1625.10	1974.33	4505.60	650.93	0.00	1625.10	1962.08	4238.11	267.49	94.06	5
10	Sangrur	916.23	0.00	1631.62	1254.02	3801.87	651.41	0.00	1631.62	1254.02	3537.05	264.82	93.03	8
11	Fatehgarh Sahib	942.77	0.00	1630.70	1204.01	3777.48	664.84	0.00	1575.16	1140.11	3380.11	397.37	89.48	10
12	Mansa	0.00	0.00	0.00	806.16	806.16	0.00	0.00	0.00	806.16	806.16	0.00	100.00	1
13	Mukatsar	0.00	0.00	0.00	830.98	830.98	0.00	0.00	0.00	815.34	815.34	15.64	98.12	2
14	Tarn Taran	0.00	863.02	0.00	0.00	863.02	0.00	715.94	0.00	0.00	715.94	147.08	82.96	14
	Total	11595.40	5049.36	20503.73	11344.23	48492.72	8790.75	3719.19	20393.37	11225.50	44128.81	4363.91	91.00	

SN.	Nodal District	Works Sanctioned					Works Completed					Pending Works (col.7-12)	%age of works completed Col.(12/7)	Rank
		Sitting Lok Sabha	Sitting Rajya Sabha	Previous Lok Sabha	Retd. Rajya Sabha	Total	Sitting Lok Sabha	Sitting Rajya Sabha	Previous Lok Sabha	Retd. Rajya Sabha	Total			
<i>1</i>	<i>2</i>	<i>3</i>	<i>4</i>	<i>5</i>	<i>6</i>	<i>7</i>	<i>8</i>	<i>9</i>	<i>10</i>	<i>11</i>	<i>12</i>	<i>13</i>	<i>14</i>	<i>15</i>
1	Amritsar	1461	397	3581	308	5747	508	148	3577	308	4541	1206	79.02	13
2	Bathinda	830	0	2209	0	3039	534	0	2209	0	2743	296	90.26	9
3	Faridkot	1025	0	3405	254	4684	788	0	3388	247	4423	261	94.43	6
4	Ferozepur	511	0	1832	134	2477	464	0	1831	134	2429	48	98.06	2
5	Gurdaspur	850	757	1882	703	4192	667	474	1882	653	3676	516	87.69	11
6	Hoshiarpur	1200	1136	3905	0	6241	881	773	3893	0	5547	694	88.88	10
7	Jalandhar	1272	52	6541	708	8573	746	9	6513	705	7973	600	93.00	7
8	Ludhiana	758	0	1682	762	3202	471	0	1663	757	2891	311	90.29	8
9	Patiala	355	0	1888	2081	4324	206	0	1888	2064	4158	166	96.16	4
10	Sangrur	1030	0	2471	1200	4701	780	0	2471	1200	4451	250	94.68	5
11	Fatehgarh Sahib	1585	0	3424	1669	6678	732	0	3323	1556	5611	1067	84.02	12
12	Mansa	0	0	0	983	983	0	0	0	983	983	0	100.00	1
13	Mukatsar	0	0	0	768	768	0	0	0	741	741	27	96.48	3
14	TarnTaran	0	315	0	0	315	0	136	0	0	136	179	43.17	14
Total		10877	2657	32820	9570	55924	6777	1540	32638	9348	50303	5621	89.95	

SN	Nodal District	Total Funds available	Funds sanctioned	Actual Expenditure	Unutilised/ Unspent Balance (col.3 -col.5)	%age utilisation over funds available (col.5 over col.3)
1	2	3	4	5	6	7
1	Amritsar	3026.03	3026.03	3023.03	<u>3.00</u>	99.90
1.1	Amritsar Constituency	1412.01	1412.01	1411.01	<u>1.00</u>	99.93
1.2	Taran Tarn Constituency	1614.02	1614.02	1612.02	<u>2.00</u>	99.88
2	Bathinda	1618.61	1618.61	1618.61	0.00	100.00
3	Faridkot	1364.46	1364.46	1360.21	<u>4.25</u>	99.69
4	Ferozepur	1623.12	1623.12	1619.94	<u>3.18</u>	99.80
5	Gurdaspur	1549.09	1549.09	1549.09	0.00	100.00
6	Hoshiarpur	1622.78	1622.78	1618.87	<u>3.91</u>	99.76
7	Jalandhar	3167.64	3167.64	3144.61	<u>23.03</u>	99.27
7.1	Jalandhar Constituency	1592.38	1592.38	1586.98	<u>5.40</u>	99.66
7.2	Phillaur Constituency	1575.26	1575.26	1557.63	<u>17.63</u>	98.88
8	Ludhiana	1644.58	1644.58	1627.13	<u>17.45</u>	98.94
9	Patiala	1625.10	1625.10	1625.10	0.00	100.00
10	Ropar	1630.70	1630.70	1575.16	<u>55.54</u>	96.59
11	Sangrur	1631.62	1631.62	1631.62	0.00	100.00
	Grand Total	20503.73	20503.73	20393.37	110.36	99.46

SN	Nodal District	Works sanctioned		Works completed		Works under progress		UC's received	
		No.	Cost	No.	Cost	No.	Cost	No.	Cost
<i>1</i>	<i>2</i>	<i>3</i>	<i>4</i>	<i>5</i>	<i>6</i>	<i>7</i>	<i>8</i>	<i>9</i>	<i>10</i>
1	Amritsar	3581	3026.03	3577	3023.03	4	3.00	3577	3023.03
1.1	Amritsar Constituency	1557	1412.01	1556	1411.01	1	1.00	1556	1411.01
1.2	Taran Tarn	2024	1614.02	2021	1612.02	3	2.00	2021	1612.02
2	Bathinda	2209	1618.61	2209	1618.61	0	0.00	2209	1618.61
3	Faridkot	3405	1364.46	3388	1357.27	17	7.19	3388	1357.27
4	Ferozepur	1832	1623.12	1831	1619.44	1	3.68	1811	1592.13
5	Gurdaspur	1882	1549.09	1882	1549.09	0	0.00	1825	1495.30
6	Hoshiarpur	3905	1622.78	3893	1612.05	12	10.73	3893	1612.05
7	Jalandhar	6541	3167.64	6513	3144.61	28	23.03	6513	3144.61
7.1	Jalandhar Constituency	2489	1592.38	2478	1586.98	11	5.40	2478	1586.98
7.2	Phillaur Constituency	4052	1575.26	4035	1557.63	17	17.63	4035	1557.63
8	Ludhiana	1682	1644.58	1663	1627.13	19	17.45	1663	1627.13
9	Patiala	1888	1625.10	1888	1625.10	0	0.00	1888	1625.10
10	Ropar	3424	1630.70	3323	1556.39	101	74.31	3323	1556.39
11	Sangrur	2471	1631.62	2471	1631.62	0	0	2471	1631.62
	Grand Total	32820	20503.73	32638	20364.34	182	139.39	32561	20283.24

SN	Nodal District	Total Funds Recd by the MP	Funds distributed to successor MPs	Funds to be distributed	Total Funds Sanctioned by the MP Col. {3-(4+5)}	Actual Exp.	Unspent Balance Col.(6-7)	%age utilisation over funds available Col. (7/6)
<i>1</i>	<i>2</i>	<i>3</i>	<i>4</i>	<i>5</i>	<i>6</i>	<i>7</i>	<i>8</i>	<i>9</i>
1	Amritsar - Sh.Raj Mohinder Singh	500.46	0.00	0.00	500.46	500.46	0.00	100.00
2	Jalandhar							
2.1	Sh. Balbir Singh	438.80	55.04	0.00	383.76	381.76	2.00	99.48
2.2	Sh. Iqbal Singh	340.94	59.79	0.00	281.15	281.15	0.00	100.00
2.3	Sh. Barjinder Singh Hamdard	354.38	2.34	0.00	352.04	352.04	0.00	100.00
Total		1134.12	117.17	0.00	1016.95	1014.95	2.00	99.80
3	Ludhiana							
3.1	Sh. Jagir Singh Dard	426.18	23.18	0.25	402.75	399.61	3.14	99.22
3.2	Sh. Mohinder Singh Kalyan	489.97	36.97	0.00	453.00	447.00	6.00	98.68
3.3	Sh.Lajpat Rai	1218.34	122.59	0.00	1095.75	1095.75	0.00	100.00
Total		2134.49	182.74	0.25	1951.50	1942.36	9.14	99.53
4	Patiala							
4.1	Sh. Vinod Sharma	414.26	16.34	0.00	397.92	395.92	2.00	99.50
4.2	Sh. Surinder Kumar Singla	389.46	38.59	0.00	350.87	350.87	0.00	100.00
4.3	Sh. Gurchran Singh Tohra	1250.60	23.13	1.93	1225.54	1215.29	10.25	99.16
Total		2054.32	78.06	1.93	1974.33	1962.08	12.25	99.38

SN	Nodal District	Total Funds Recd by the MP	Funds distributed to successor MPs	Funds to be distributed	Total Funds Sanctioned by the MP Col. {3-(4+5)}	Actual Exp.	Unspent Balance Col.(6-7)	%age utilisation over funds available Col. (7/6)
1	2	3	4	5	6	7	8	9
5	Ferozpur - Sh. Virendera Kataria	395.00	0.00	0.00	395.00	395.00	0.00	100.00
6	Gurdaspur							
6.1	Sh. Bhupinder Singh Mann	212.81	9.70	0.00	203.11	203.11	0.00	100.00
6.2	Smt. Sukhbans Kaur Bhinder	557.66	10.26	0.00	547.40	540.36	7.04	98.71
	Total	770.47	19.96	0.00	750.51	743.47	7.04	99.06
7	Mansa - Sh. Balwinder Singh Bhunder	847.15	40.99	0.00	806.16	806.16	0.00	100.00
8	Fatehgarh Sahib - Sh.Sukhdev Singh Libra	1257.13	53.12	0.00	1204.01	1140.11	63.90	94.69
9	Sangrur - Sh.Sukhdev Singh Dhindsa	1264.31	10.29	0.00	1254.02	1254.02	0.00	100.00
10	Faridkot - Smt.Gurcharan Kaur	679.80	19.47	0.02	660.31	651.55	8.76	98.67
11	Mukatsar - Sh.Sukhbir Singh Badal	850.00	19.02	0.00	830.98	815.34	15.64	98.12
Grand Total		11887.25	540.82	2.20	11344.23	11225.50	118.73	98.95

SN	Nodal District	Works sanctioned		Works completed		Works under progress		UC's received	
		No.	Cost	No.	Cost	No.	Cost	No.	Cost
<i>1</i>	<i>2</i>	<i>3</i>	<i>4</i>	<i>5</i>	<i>6</i>	<i>7</i>	<i>8</i>	<i>9</i>	<i>10</i>
1	Amritsar- Sh.Raj Mohinder Singh	308	500.46	308	500.46	0	0.00	308	500.46
2	Jalandhar								
2.1	Sh. Balbir Singh	301	383.76	298	381.76	3	2.00	298	381.76
2.2	Sh. Iqbal Singh	187	281.15	187	281.15	0	0.00	187	281.15
2.3	Sh. Barjinder Singh Hamdard	220	352.04	220	352.04	0	0.00	220	352.04
	Total	708	1016.95	705	1014.95	3	2.00	705	1014.95
3	Ludhiana								
3.1	Sh. Jagir Singh Dard	289	402.75	286	399.61	3	3.14	286	399.61
3.2	Sh. Mohinder Singh Kalyan	153	453.00	151	447.00	2	6.00	151	447.00
3.3	Sh.Lajpat Rai	320	1095.75	320	1095.75	0	0.00	320	1095.75
	Total	762	1951.50	757	1942.36	5	9.14	757	1942.36
4	Patiala								
4.1	Sh. Vinod Sharma	259	397.92	258	395.92	1	2.00	258	395.92
4.2	Sh. Surinder Kumar Singla	404	350.87	404	350.87	0	0.00	404	350.87
4.3	Sh. Gurchran Singh Tohra	1418	1225.54	1402	1215.29	16	10.25	1402	1215.29
	Total	2081	1974.33	2064	1962.08	17	12.25	2064	1962.08

SN	Nodal District	Works sanctioned		Works completed		Works under progress		UC's received	
		No.	Cost	No.	Cost	No.	Cost	No.	Cost
1	2	3	4	5	6	7	8	9	10
5	Ferozepur - Sh. Virendera Kataria	134	395.00	134	395.00	0	0.00	134	395.00
6	Gurdaspur								
6.1	Sh. Bhupinder Singh Mann	206	203.11	206	203.11	0	0.00	206	203.11
6.2	Smt. Sukhbans Kaur Bhinder	497	547.40	447	481.34	50	66.06	267	316.75
	Total	703	750.51	653	684.45	50	66.06	473	519.86
7	Mansa - Sh. Balwinder Singh Bhunder	983	806.16	983	806.16	0	0.00	960	790.46
8	Fatehgarh Sahib - Sh.Sukhdev Singh Libra	1669	1204.01	1556	1134.61	113	69.40	1556	1134.61
9	Sangrur* - Sh.Sukhdev Singh Dhindsa	1200	1254.02	1200	1254.02	0	0.00	1200	1254.02
10	Faridkot - Smt.Gurcharan Kaur	254	660.31	247	651.55	7	8.76	246	648.55
11	Mukatsar - Sh.Sukhbir Singh Badal	768	830.98	741	815.34	27	15.64	741	815.34
	Grand Total	9570	11344.23	9348	11160.98	222	183.25	9144	10977.69

* 68 works discontinued of Rs.73.03 lac are excluded.

SN	Nodal District	Total Fund available	Sanction				Actual Expenditure				Unsanctioned/Unspent			Performance During July, 2008	
			Upto previous month 30/6/08	During current month 31/7/08 Col (6-4)	Upto current month 31/7/08	% age of funds sanctioned Col (6/3)	Upto previous month 30/6/08	During current month 31/7/08 Col(10-8)	Upto current month (31/7/08)	%age utilisation Col(10/3)	Unsanctioned Balance - Col (3-6)	Total Unspent Balance Col (3-10)	Unspent with the Executing Agencies as on 31/7/08 - Col (13-12) =(6-10)	Unspent with the Executing Agencies as on 30/6/08 - Col (14+9-5) =(4-8)	%age of Funds spent during July 08 - Col (9/15)
1	2	3	4	5	6	7	8	9	10	11	12	13	14	15	16
	Amritsar														
1	Sh.Navjot Singh Sidhu, LS	1041.14	1014.84	0.00	1014.84	97.47	711.87	0.00	711.87	68.37	26.30	329.27	302.97	302.97	0.00
2	Dr.Rattan Singh Ajnala,LS (Tarn Taran)	864.87	764.65	54.47	819.12	94.71	688.79	0.00	688.79	79.64	45.75	176.08	130.33	75.86	0.00
3	Sh.Rajmohinder Singh, RS	839.98	612.77	20.00	632.77	75.33	575.78	0.00	575.78	68.55	207.21	264.20	56.99	36.99	0.00
	<i>Total</i>	<i>2745.99</i>	<i>2392.26</i>	<i>74.47</i>	<i>2466.73</i>	<i>89.83</i>	<i>1976.44</i>	<i>0.00</i>	<i>1976.44</i>	<i>71.98</i>	<i>279.26</i>	<i>769.55</i>	<i>490.29</i>	<i>415.82</i>	<i>0.00</i>
4	Bathinda -Smt. Paramjit Kaur, LS	925.42	820.73	34.41	855.14	92.41	732.15	24.00	756.15	81.71	70.28	169.27	98.99	88.58	27.09
5	Faridkot -Sh. Sukhbir Singh Badal, LS	982.76	925.11	52.42	977.53	99.47	755.19	139.26	894.45	91.01	5.23	88.31	83.08	169.92	81.96
6	Ferozepur -Sh. Zora Singh Mann, LS	915.08	755.25	22.95	778.20	85.04	682.66	9.51	692.17	75.64	136.88	222.91	86.03	72.59	13.10
	Gurdaspur														
7	Sh. Vinod Khanna, LS	792.51	789.81	0.00	789.81	99.66	702.36	1.00	703.36	88.75	2.70	89.15	86.45	87.45	1.14
8	Sh.Ashwani Kumar, RS	760.29	720.33	26.33	746.66	98.21	607.55	19.78	627.33	82.51	13.63	132.96	119.33	112.78	17.54
	<i>Total</i>	<i>1552.80</i>	<i>1510.14</i>	<i>26.33</i>	<i>1536.47</i>	<i>98.95</i>	<i>1309.91</i>	<i>20.78</i>	<i>1330.69</i>	<i>85.70</i>	<i>16.33</i>	<i>222.11</i>	<i>205.78</i>	<i>200.23</i>	<i>10.38</i>

SN	Nodal District	Total Fund available	Sanction				Actual Expenditure				Unsanctioned/Unspent			Performance During July, 2008	
			Upto previous month 30/6/08	During current month 31/7/08 Col (6-4)	Upto current month 31/7/08	% age of funds sanctioned Col (6/3)	Upto previous month 30/6/08	During current month 31/7/08 Col(10-8)	Upto current month (31/7/08)	%age utilisation Col(10/3)	Unsanctioned Balance - Col (3-6)	Total Unspent Balance Col (3-10)	Unspent with the Executing Agencies as on 31/7/08 - Col (13-12) =(6-10)	Unspent with the Executing Agencies as on 30/6/08 - Col (14+9-5) =(4-8)	%age of Funds spent during July 08 - Col (9/15)
1	2	3	4	5	6	7	8	9	10	11	12	13	14	15	16
	Hoshiarpur														
9	Sh.Avinash Rai Khanna, LS	940.76	797.91	26.65	824.56	87.65	663.94	15.25	679.19	72.20	116.20	261.57	145.37	133.97	11.38
10	Sh. Dharampal Sabharwal, RS	564.98	437.25	0.00	437.25	77.39	398.55	8.33	406.88	72.02	127.73	158.10	30.37	38.70	21.52
11	Smt. Ambika Soni, RS	655.00	615.58	10.00	625.58	95.51	559.45	10.00	569.45	86.94	29.42	85.55	56.13	56.13	17.82
12	Sh.Varinder Singh Bajwa, RS	953.31	806.71	11.50	818.21	85.83	708.81	28.00	736.81	77.29	135.10	216.50	81.40	97.90	28.60
	<i>Total</i>	<i>3114.05</i>	<i>2657.45</i>	<i>48.15</i>	<i>2705.60</i>	<i>86.88</i>	<i>2330.75</i>	<i>61.58</i>	<i>2392.33</i>	<i>76.82</i>	<i>408.45</i>	<i>721.72</i>	<i>313.27</i>	<i>326.70</i>	<i>18.85</i>
	Jalandhar														
13	Sh.RanaGurjit Singh,LS (Jalandhar)	753.31	625.65	102.51	728.16	96.66	487.76	0.89	488.65	64.87	25.15	264.66	239.51	137.89	0.65
14	Sh. Charanjit Singh Attwal, LS (Phillaur)	781.31	631.20	63.64	694.84	88.93	543.79	0.52	544.31	69.67	86.47	237.00	150.53	87.41	0.59
15	Sh. Naresh Gujral, RS (Jalandhar)	412.78	158.03	21.59	179.62	43.51	51.00	36.00	87.00	21.08	233.16	325.78	92.62	107.03	33.64
	<i>Total</i>	<i>1947.40</i>	<i>1414.88</i>	<i>187.74</i>	<i>1602.62</i>	<i>229.11</i>	<i>1082.55</i>	<i>37.41</i>	<i>1119.96</i>	<i>57.51</i>	<i>344.78</i>	<i>827.44</i>	<i>482.66</i>	<i>332.33</i>	<i>11.26</i>

SN	Nodal District	Total Fund available	Sanction				Actual Expenditure				Unsanctioned/Unspent			Performance During July, 2008	
			Upto previous month 30/6/08	During current month 31/7/08 Col (6-4)	Upto current month 31/7/08	% age of funds sanctioned Col (6/3)	Upto previous month 30/6/08	During current month 31/7//08 Col(10-8)	Upto current month (31/7/08)	%age utilisation Col(10/3)	Unsanctioned Balance - Col (3-6)	Total Unspent Balance Col (3-10)	Unspent with the Executing Agencies as on 31/7/08 - Col (13-12) =(6-10)	Unspent with the Executing Agencies as on 30/6/08 - Col (14+9-5) =(4-8)	%age of Funds spent during July 08 - Col (9/15)
1	2	3	4	5	6	7	8	9	10	11	12	13	14	15	16
16	Ludhiana-Sh. Sharanjit Singh Dhillon, LS	833.07	774.85	29.15	804.00	96.51	664.63	0.00	664.63	79.78	29.07	168.44	139.37	110.22	0.00
17	Patiala-Smt. Preneet Kaur, LS	906.17	800.22	33.80	834.02	92.04	642.43	8.50	650.93	71.83	72.15	255.24	183.09	157.79	5.39
18	Sangrur-Sh. Sukhdev Singh Dhindsa, LS	916.23	751.24	15.62	766.86	83.70	645.41	6.00	651.41	71.10	149.37	264.82	115.45	105.83	5.67
19	Fatehgarh Sahib-Sh. Sukhdev Singh Libra, LS(Ropar)	942.77	767.93	72.75	840.68	89.17	657.94	6.90	664.84	70.52	102.09	277.93	175.84	109.99	6.27
20	Taran Tarn-Sh.Manohar Singh Gill, RS	863.02	781.45	10.00	791.45	91.71	696.90	19.04	715.94	82.96	71.57	147.08	75.51	84.55	22.52
Grand Total		16644.76	14351.51	607.79	14959.30	89.87	12176.96	332.98	12509.94	75.16	1685.46	4134.82	2449.36	2174.55	15.31

SN	Nodal District	Works sanctioned		Works completed		Works under progress		UC's received	
		No.	Cost	No.	Cost	No.	Cost	No.	Cost
1	2	3	4	5	6	7	8	9	10
1	Amritsar								
1.1	Sh.Navjot Singh Sidhu, LS (Amritsar)	715	1014.84	314	500.45	401	514.39	314	500.45
1.2	Dr.Rattan Singh Ajnala,LS	746	819.12	194	247.04	552	572.08	194	247.04
1.3	Sh.Rajmohinder Singh, RS	397	632.77	148	247.64	249	385.13	148	247.64
Total		1858	2466.73	656	995.13	1202	1471.60	656	995.13
2	Bathinda- Smt. Paramjit Kaur, LS	830	855.14	534	548.61	296	306.53	534	548.61
3	Faridkot- Sh. Sukhbir Singh Baddal, LS	1025	977.53	788	628.93	237	348.60	788	628.93
4	Ferozepur- Sh. Zora Singh Mann, LS	511	778.2	464	677.64	47	100.56	378	550.06
5	Gurdaspur								
5.1	Sh. Vinod Khanna, LS	850	789.81	667	598.00	183	191.81	455	422.10
5.2	Sh. Ashwani Kumar,RS	757	746.66	474	502.36	283	244.30	384	376.50
Total		1607	1536.47	1141	1100.36	466	436.11	839	798.60
6	Hoshiarpur								
6.1	Sh.Avinash Rai Khanna, LS	1200	824.56	881	520.79	319	303.77	881	520.79
6.2	Sh. Dharampal Sabharwal, RS	72	437.25	65	390.58	7	46.67	65	390.58
6.3	Smt. Ambika Soni, RS	383	625.58	188	437.21	195	188.37	188	437.21
6.4	Sh.Varinder Singh Bajwa, RS	681	818.21	520	532.48	161	285.73	520	532.48
Total		2336	2705.60	1654	1881.06	682	824.54	1654	1881.06

SN	Nodal District	Works sanctioned		Works completed		Works under progress		UC's received	
		No.	Cost	No.	Cost	No.	Cost	No.	Cost
1	2	3	4	5	6	7	8	9	10
7	Jalandhar								
7.1	Sh.RanaGurjit Singh,LS (Jalandhar)	478	728.16	222	329.88	256	398.28	222	329.88
7.2	Sh. Charanjit Singh Attwal, LS (Phillaur)	794	694.84	524	439.64	270	255.20	524	439.64
7.3	Sh. Naresh Gujral, RS (Jalandhar)	52	179.62	9	67.00	43	112.62	9	67.00
Total		1324	1602.62	755	836.52	569	766.10	755	836.52
8	Ludhiana -Sh. Sharanjit Singh Dhillon, RS	758	804.00	471	482.23	287	321.77	471	482.23
9	Patiala -Smt. Preneet Kaur, LS	355	834.02	206	488.31	149	345.71	206	488.31
10	Sangrur -Sh. Sukhdev Singh Dhindsa, LS	1030	766.86	780	544.83	250	222.03	780	544.83
11	Fatehgarh Sahib -Sh. Sukhdev Singh Libra, LS(Ropar)	1585	840.68	732	405.16	853	435.52	732	405.16
12	Tarn Taran -Sh.Manohar Singh Gill, RS	315	791.45	136	397.08	179	394.37	136	397.08
Grand Total		13534	14959.30	8317	8985.86	5217	5973.44	7929	8556.52

SN	Nodal District	Actual Works		Works Uploaded Out of col. 3	Works uploaded Excess/Less (5-3)	%age of Works Uploaded (col. 5/3)	Complete works placed on website out of col. 4	%age of complete works placed on website(col.7/4)
		Sanctioned	Completed					
1	2	3	4	5	6	7	8	9
1	Amritsar	5688	4545	6618	930	116.35	4388	96.55
2	Faridkot	4781	4268	5316	535	111.19	4842	113.45
3	Sangrur	4971	4446	4976	5	100.10	4442	99.91
4	Muktsar	766	748	766	0	100.00	748	100.00
5	Taran Tarn	312	135	322	10	103.21	2	1.48
6	Bathinda	3031	2743	3031	0	100.00	2743	100.00
7	Fatehgarh Sahib(Ropar)	6777	5519	6777	0	100.00	5612	101.69
8	Jalandhar	8532	7980	8402	-130	98.48	7714	96.67
9	Hoshiarpur	6277	5526	6277	0	100.00	5526	100.00
10	Mansa	983	983	983	0	100.00	983	100.00
11	Gurdaspur	4119	3641	4115	-4	99.90	3427	94.12
12	Firozpur	2523	2440	2523	0	100.00	2440	100.00
13	Ludhiana	3274	2891	3217	-57	98.26	2907	100.55
14	Patiala	4314	4154	4307	-7	99.84	4134	99.52
Total		56348	50019	57630	1282	102.28	49908	99.78

Sr. No.	District	Actual Works		Works Uploaded							
		Sanctioned	Completed	Completed	Ongoing	Yet Not Started	Discontinued	Delayed	Total Works Placed on Website (5+6+7+8)	% of Works Placed on Website (10/3)	% of Completed Works on Website (5/4)
1	2	3	4	5	6	7	8	9	10	11	12
	Amritsar										
1	Sh.Navjot Singh Sidhu, LS (Amritsar)	715	314	285	292	262	3	0	842	117.76	90.76
2	Dr.Rattan Singh Ajnala,LS (Taran Tarn)	688	194	184	368	120	1	0	673	97.82	94.85
3	Sh.Rajmohinder Singh, RS	396	148	132	212	171	0	0	515	130.05	89.19
	<i>Total</i>	<i>1799</i>	<i>656</i>	<i>601</i>	<i>872</i>	<i>553</i>	<i>4</i>	<i>0</i>	<i>2030</i>	<i>112.84</i>	<i>91.62</i>
4	Bathinda - Smt. Paramjit Kaur, LS	822	534	534	153	103	32	18	822	100.00	100.00
5	Faridkot - Sh. Sukhbir Singh Baddal, LS	1013	642	640	144	126	13	71	923	91.12	99.69
6	Ferozepur - Sh. Zora Singh Mann, LS	531	459	459	8	47	17	26	531	100.00	100.00
	Gurdaspur										
7	Sh. Vinod Khanna, LS	850	654	621	71	179	0	7	871	102.47	94.95
8	Sh.Ashwani Kumar, RS	684	455	428	8	244	0	7	680	99.42	94.07
	<i>Total</i>	<i>1534</i>	<i>1109</i>	<i>1049</i>	<i>79</i>	<i>423</i>	<i>0</i>	<i>14</i>	<i>1551</i>	<i>101.11</i>	<i>94.59</i>
	Hoshiarpur										
9	Sh.Avinash Rai Khanna, LS	1206	874	874	271	48	13	98	1206	100.00	100.00
10	Sh. Dharampal Sabharwal, RS	72	54	54	4	14	0	1	72	100.00	100.00
11	Smt. Ambika Soni, RS	384	185	185	61	136	2	5	384	100.00	100.00
12	Sh.Varinder Singh Bajwa, RS	684	520	520	88	73	3	43	684	100.00	100.00
	<i>Total</i>	<i>2346</i>	<i>1633</i>	<i>1633</i>	<i>424</i>	<i>271</i>	<i>18</i>	<i>147</i>	<i>2346</i>	<i>100.00</i>	<i>100.00</i>

Sr. No.	District	Actual Works		Works Uploaded							
		Sanctioned	Completed	Completed	Ongoing	Yet Not Started	Discontinued	Delayed	Total Works Placed on Website (5+6+7+8)	% of Works Placed on Website (10/3)	% of Completed Works on Website (5/4)
1	2	3	4	5	6	7	8	9	10	11	12
	Jalandhar										
13	Sh.RanaGurjit Singh,LS (Jalandhar)	464	222	141	144	87	2	2	374	80.60	63.51
14	Sh. Charanjit Singh Attwal, LS (Phillaur)	771	524	405	161	182	8	9	756	98.05	77.29
15	Sh. Naresh Kumar Gujral, RS (Jalandhar)	37	5	0	0	0	0	0	0	0.00	0.00
	<i>Total</i>	<i>1272</i>	<i>751</i>	<i>546</i>	<i>305</i>	<i>269</i>	<i>10</i>	<i>11</i>	<i>1130</i>	<i>88.84</i>	<i>72.70</i>
16	Ludhiana - Sh. Sharanjit Singh Dhillon, LS	824	471	471	161	92	26	5	750	91.02	100.00
17	Patiala - Smt. Preneet Kaur, LS	345	202	187	0	155	0	0	342	99.13	92.57
18	Sangrur - Sh. Sukhdev Singh Dhindsa, LS	1056	771	771	0	254	31	129	1056	100.00	100.00
19	Fatehgarh Sahib - Sh. Sukhdev Singh Libra, LS(Ropar)	1585	732	732	676	134	43	4	1585	100.00	100.00
20	Taran Tarn - Sh. Manohar Singh Gill, RS	312	135	2	0	320	0	0	322	103.21	1.48
	Total	13439	8095	7625	2822	2747	194	425	13388	99.62	94.19

*32 works of Rs 15.20 lacs are shown as discontinues work during 14th Lok Sabha (Sangrur)

Sr. No.	Constituency	Actual Works		Works Uploaded							
		Sanctioned	Completed	Completed	Ongoing	Yet Not Started	Discontinued	Delayed	Total Works Placed on Website (5+6+7+8)	% of Works Placed on Website (10/3)	% of Completed Works on Website (5/4)
1	2	3	4	5	6	7	8	9	10	11	12
1	Amritsar	324	324	324	0	0	0	0	324	100.00	100.00
2	Bathinda	455	455	455	0	0	0	2	455	100.00	100.00
3	Faridkot	981	981	981	0	0	0	0	981	100.00	100.00
4	Firozpur	490	488	488	0	2	0	3	490	100.00	100.00
5	Gurdaspur	331	331	339	0	0	0	0	339	102.42	102.42
6	Hoshiarpur	335	334	334	0	0	1	33	335	100.00	100.00
7	Jalandhar	422	422	421	0	1	0	137	422	100.00	99.76
8	Ludhiana	158	152	152	0	0	0	0	152	96.20	100.00
9	Patiala	155	155	155	0	0	0	1	155	100.00	100.00
10	Phillaur	645	645	630	0	15	2	61	647	100.31	97.67
11	Ropar	201	200	200	0	1	0	15	201	100.00	100.00
12	Sangrur	98	94	94	0	5	4	2	103	105.10	100.00
13	Taran Tarn	147	147	147	0	0	0	0	147	100.00	100.00
	Total	4742	4728	4720	0	24	7	254	4751	100.19	99.83

Sr. No.	Constituency	Actual Works		Works Uploaded							
		Sanctioned	Completed	Completed	Ongoing	Yet Not Started	Discontinued	Delayed	Total Works Placed on Website (5+6+7+8)	% of Works Placed on Website (10/3)	% of Completed Works on Website (5/4)
1	2	3	4	5	6	7	8	9	10	11	12
1	Amritsar	138	138	138	0	0	0	0	138	100.00	100.00
2	Bathinda	139	139	139	0	0	0	0	139	100.00	100.00
3	Faridkot	398	398	398	0	0	0	0	398	100.00	100.00
4	Firozpur	231	230	230	0	1	0	2	231	100.00	100.00
5	Gurdaspur	184	184	192	0	0	0	0	192	104.35	104.35
6	Hoshiarpur	386	386	386	0	0	0	0	386	100.00	100.00
7	Jalandhar	184	179	184	0	0	0	57	184	100.00	102.79
8	Ludhiana	190	190	190	0	0	0	0	190	100.00	100.00
9	Patiala	319	319	319	0	1	0	1	320	100.31	100.00
10	Phillaur	710	710	705	0	5	1	93	710	100.00	99.30
11	Ropar	327	327	327	0	0	0	0	327	100.00	100.00
12	Sangrur	291	285	285	0	0	6	1	291	100.00	100.00
13	Taran Tarn	521	521	504	0	0	0	0	504	96.74	96.74
	Total	4018	4006	3997	0	7	7	154	4010	99.80	99.78

Sr. No.	Constituency	Actual Works		Works Uploaded							
		Sanctioned	Completed	Completed	Ongoing	Yet Not Started	Discontinued	Delayed	Total Works Placed on Website (5+6+7+8)	% of Works Placed on Website (10/3)	% of Completed Works on Website (5/4)
1	2	3	4	5	6	7	8	9	10	11	12
1	Amritsar	49	49	50	0	53	0	0	103	210.20	102.04
2	Bathinda	240	240	240	0	0	0	0	240	100.00	100.00
3	Faridkot	285	285	284	0	1	0	0	285	100.00	99.65
4	Ferozepur	111	111	111	0	0	0	1	111	100.00	100.00
5	Gurdaspur	216	216	215	0	0	0	0	215	99.54	99.54
6	Hoshiarpur	287	287	287	0	0	0	212	287	100.00	100.00
7	Jalandhar	116	116	116	0	0	0	24	116	100.00	100.00
8	Ludhiana	71	71	71	0	0	0	0	71	100.00	100.00
9	Patiala	147	147	147	0	0	0	0	147	100.00	100.00
10	Phillaur	248	248	248	0	0	0	85	248	100.00	100.00
11	Ropar	234	234	234	0	0	0	0	234	100.00	100.00
12	Sangrur	234	234	230	0	0	4	0	234	100.00	98.29
13	Taran Tarn	192	192	102	1	54	0	0	157	81.77	53.13
	Total	2430	2430	2335	1	108	4	322	2448	100.74	96.09

Sr. No.	Constituency	Actual Works		Works Uploaded							
		Sanctioned	Completed	Completed	Ongoing	Yet Not Started	Discontinued	Delayed	Total Works Placed on Website (5+6+7+8)	% of Works Placed on Website (10/3)	% of Completed Works on Website (5/4)
1	2	3	4	5	6	7	8	9	10	11	12
1	Amritsar	1046	1046	1045	0	1	1	0	1047	100.10	99.90
2	Bathinda	1375	1375	1375	0	0	0	1	1375	100.00	100.00
3	Faridkot	1850	1715	2223	9	108	39	53	2379	128.59	129.62
4	Firozpur	1026	1018	1018	8	0	0	7	1026	100.00	100.00
5	Gurdaspur	1151	1151	1121	0	3	1	0	1125	97.74	97.39
6	Hoshiarpur	2923	2886	2886	6	6	25	336	2923	100.00	100.00
7	Jalandhar	1769	1760	1743	0	24	2	339	1769	100.00	99.03
8	Ludhiana	1269	1250	1250	19	2	0	0	1271	100.16	100.00
9	Patiala	1267	1267	1267	0	0	0	116	1267	100.00	100.00
10	Phillaur	2449	2432	2404	21	25	9	447	2459	100.41	98.85
11	Ropar	2761	2470	2563	89	10	99	41	2761	100.00	103.77
12	Sangrur	2024	1862	1862	0	0	162	29	2024	100.00	100.00
13	Taran Tarn	1164	1164	1164	0	689	0	0	1853	159.19	100.00
	Total	22074	21396	21921	152	868	338	1369	23279	105.46	102.45

*Sangrur 176 works discontinued (Duplicate)

Sr. No.	Constituency	Actual Works		Works Uploaded							
		Sanctioned	Completed	Completed	Ongoing	Yet Not Started	Discontinued	Delayed	Total Works Placed on Website (5+6+7+8)	% of Works Placed on Website (10/3)	% of Completed Works on Website (5/4)
1	2	3	4	5	6	7	8	9	10	11	12
1	Amritsar										
	Sh.Raj Mohinder Singh	308	308	313	0	2	0	0	315	102.27	101.62
2	Jalandhar										
2.1	Sh. Balbir Singh	301	301	301	0	0	0	118	301	100.00	100.00
2.2	Sh. Iqbal Singh	187	187	187	0	0	0	87	187	100.00	100.00
2.3	Sh. Barjinder Singh Hamdard	229	229	229	0	0	0	61	229	100.00	100.00
	<i>Total</i>	<i>717</i>	<i>717</i>	<i>717</i>	<i>0</i>	<i>0</i>	<i>0</i>	<i>266</i>	<i>717</i>	<i>100.00</i>	<i>100.00</i>
3	Ludhiana										
3.1	Sh. Jagir Singh Dard	289	286	289	0	4	0	0	293	101.38	101.05
3.2	Sh. Mohinder Singh Kalyan	153	151	153	0	0	0	0	153	100.00	101.32
3.3	Sh.Lajpat Rai	320	320	331	2	2	2	1	337	105.31	103.44
	<i>Total</i>	<i>762</i>	<i>757</i>	<i>773</i>	<i>2</i>	<i>6</i>	<i>2</i>	<i>1</i>	<i>783</i>	<i>102.76</i>	<i>102.11</i>
4	Patiala										
4.1	Sh. Vinod Sharma	259	258	257	0	0	1	2	258	99.61	99.61
4.2	Sh. Surinder Kumar Singla	404	404	399	0	1	0	7	400	99.01	98.76
4.3	Sh.Gurcharan Singh Tohra	1418	1402	1403	0	15	0	0	1418	100.00	100.07
	<i>Total</i>	<i>2081</i>	<i>2064</i>	<i>2059</i>	<i>0</i>	<i>16</i>	<i>1</i>	<i>9</i>	<i>2076</i>	<i>99.76</i>	<i>99.76</i>

Sr. No.	Constituency	Actual Works		Works Uploaded							
		Sanctioned	Completed	Completed	Ongoing	Yet Not Started	Discontinued	Delayed	Total Works Placed on Website (5+6+7+8)	% of Works Placed on Website (10/3)	% of Completed Works on Website (5/4)
1	2	3	4	5	6	7	8	9	10	11	12
5	Ferozepur										
	Sh. Virendera Kataria	134	134	134	0	0	0	1	134	100.00	100.00
6	Gurdaspur										
6.1	Sh. Bhupinder Singh Mann	206	206	200	0	0	0	0	200	97.09	97.09
6.2	Smt. Sukhbans Kaur Bhinder	497	444	311	165	17	0	8	493	99.20	70.05
<i>Total</i>		<i>703</i>	<i>650</i>	<i>511</i>	<i>165</i>	<i>17</i>	<i>0</i>	<i>8</i>	<i>693</i>	<i>98.58</i>	<i>78.62</i>
7	Mansa										
	Sh. Balwinder Singh Bhunder	983	983	983	0	0	0	6	983	100.00	100.00
8	Fatehgarh Sahib										
	Sh.Sukhdev Singh Libra	1669	1556	1556	49	5	59	11	1669	100.00	100.00
9	Sangrur										
	Sh.Sukhdev Singh Dhindsa	1268	1200	1200	0	0	68	3	1268	100.00	100.00
10	Faridkot										
	Smt. Gurcharan Kaur	254	247	316	2	26	6	6	350	137.80	127.94
11	Mukatsar										
	Sh.Sukhbir Singh Badal	766	748	748	0	17	1	1	766	100.00	100.00
Grand Total		9645	9364	9310	218	89	137	312	9754	101.13	99.42